



MA19075110 (7JDA) EUR



1S7JD-300EP



MA19075110
PARTS CATALOGUE
©2017 by Yamaha Motor Co., Ltd.
1st edition, December 2017
All rights reserved.
Any reprinting or unauthorized use without the written permission of Yamaha Motor Co., Ltd.
is expressly prohibited.
Printed in Japan.

FOREWORD

This Parts Catalogue is related to the parts for the model(s) on the cover page. When you are ordering replacement parts, please refer to this Parts Catalogue and quote both part numbers and part names correctly.

 Modifications or additions which have been made after the issue of the Parts Catalogue will be announced in the Parts News.

It is advisable that you make the necessary corrections to the Parts Catalogue according to the Parts News.

2. Abbreviations

The following abbreviations are used in this Parts Catalogue.

"UR" Use specified parts number.

"UN" Use as many as needed.

"AP" Alternate Parts

"LM" Locally Made (Parts need to be ordered locally)

"F#" Frame No. (Applicable machine No.)

"O/S" Over Size

- 3. The number of components for assembly
 - Parts, which are to be supplied in an assembly, are listed with a dot (.) in front of the part name as shown below.
 - The numeral appearing to the right of each component part indicates the quantity of parts for each assembly unit.

PART NO.	DESCRIPTION	Q'TY REMARKS
2F5-83310-60	FRONT FLASHER LIGHT ASSY	2
115-83311-60	.BULB (6V-18W)	1

4. Applicable colours of graphics are represented in the "REMARKS" as shown below.

PART NO.	DESCRIPTION	Q'TY	REMARKS
2N4-24110-00-X	5 FUEL TANK COMP.	2	MXR
3J1-24240-10	.GRAPHIC, FUEL TANK	1	FOR MXR

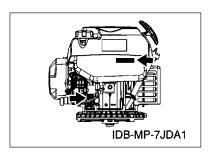
5. Note that the illustrations for reference in finding parts numbers are not to be used for assembling. When assembling, please use the applicable service manual.

6. The asterisk (*) before a reference number indicates modified items after the first edition.

FOREWORD

7. Applicable Serial No.

Frame Serial No.



8. Applicable Colour Code (The (*) mark shows Model colour.)

Abbreviation	Colour Name	Colour Code

FOREWORD

Engine Serial No. This parts catalogue is related to the parts for the models in the list below.

MODEL CODE	MODEL NAME	SPECIFICATION (OUT LINE)	ENGINE SERIAL NO.
7JDA	MA19075110	VERTICAL SHAFT FOR LAWNMOWER	7JDA-7000101

CONTENTS

CYLINDER	1
CRANKSHAFT & PISTON	2
GOVERNOR	3
CAMSHAFT & VALVE	
AIR SHROUD & STARTER	5
INTAKE	6
EXHAUST	
CRANKCASE	
FUEL TANK	
ELECTRICAL	
EMBLEM & LABEL	11
IND	DEX
NUMERICAL INDEX	12

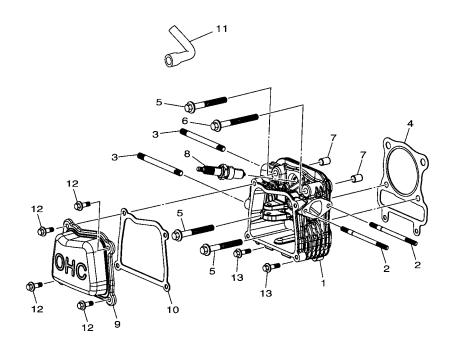




FIG. 1 CYLINDER

FIC	FIG. 1 CYLINDER							
REI NO	PARTNO.	DESCRIPTION	7JDA					REMARKS
1	7JD-E1111-00	HEAD, CYLINDER 1	1					
2	7JD-E1391-00	BOLT, STUD 1	2					
3	7JD-E1392-00	BOLT, STUD 2	2					
4	7JD-E1181-00	GASKET, CYLINDER HEAD 1	1					
5	7JD-E1361-00	BOLT, CYLINDER HOLDING 1	3					
6	7JD-E1362-00	BOLT, CYLINDER HOLDING 2	1					
7	7JD-E5181-20	PIN, DOWEL	2					
8	7JD-E119C-10	PLUG, SPARK	1					
9	7JD-E1191-00	COVER, CYLINDER HEAD 1	1					
10	7JD-E1193-00	GASKET, HEAD COVER 1	1					
11	7JD-E531A-00	HOSE, BREATHER 1	1					
12	7JD-RA102-00	BOLT, FLANGE	4					
13	7JD-RA102-10	BOLT, FLANGE	2					
			ļ 					
			ļ					

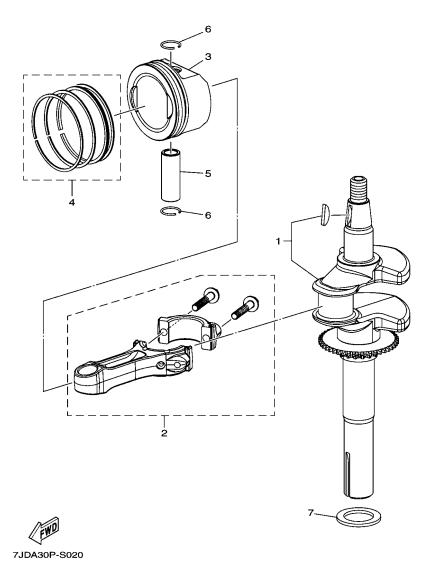


FIG. 2 CRANKSHAFT & PISTON

EF. DADT NO DESCRIPTION & DEMARKS						
O. PARTIN		7JDA	REMARKS			
1 7JD-E1411-20	CRANKSHAFT	1				
2 7JD-E1650-00	CONNECTING ROD ASSY	1				
3 7JD-E1631-00	PISTON (STD)	1				
4 7JD-E1610-00	PISTON RING SET (STD)	1				
5 7JD-E1633-00	PIN, PISTON	1				
6 7JD-E1634-00	CLIP, PISTON PIN	2	11			
7 7JD-RA400-00	WASHER, PLAIN	1				

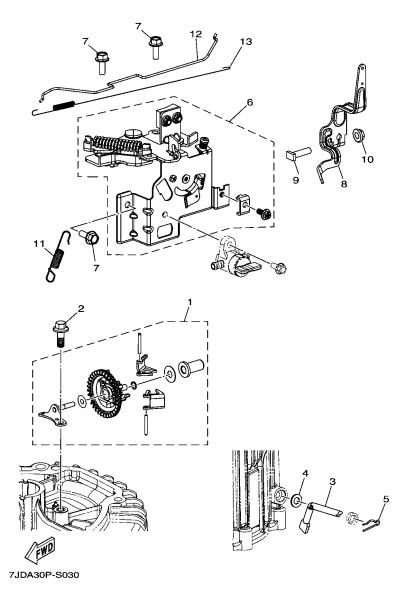


FIG. 3 GOVERNOR

FIG. 5 GOVERNOR							
REF. PART NO. IO.	DESCRIPTION	2	AUC/				REMARKS
1 7JD-E1970-00	FLYWEIGHT SHAFT ASSY		1				
2 7JD-RA102-20	BOLT, FLANGE		1				
3 7JD-E1922-00	FORK, GOVERNOR		1				
4 7JD-RA400-10	WASHER, PLAIN		1				
5 7JD-E4139-00	CLIP, PIPE		1				
6 7EB-R1342-20	BRACKET 2		1				
7 7JD-RA102-00	BOLT, FLANGE		3				
8 7JD-E1924-00	ARM, GOVERNOR		1				
9 7JD-R4041-00	SCREW,BIND		1				
0 7JD-RA309-00	NUT		1				
11 7JD-E8226-00	SPRING, GOVERNOR		1				
2 7JD-E1928-10	ROD, LINK		1				
13 7JD-RAD01-00	SPRING, TENSION 1		1				

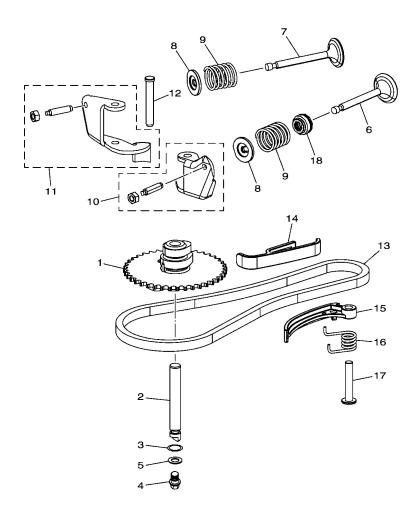




FIG. 4 CAMSHAFT & VALVE

FIG. 4 CAMSHAFT & VALVE								
REI NO.	PARTNO.	DESCRIPTION	7JDA					REMARKS
1	7JD-E2170-00	CAMSHAFT ASSY 1	1					
2	7JD-R2483-00	CAM, SHAFT	1					
3	7JD-R1327-00	GASKET,1	1					
4	7JD-RA102-30	BOLT, FLANGE	1					
5	7JD-RA400-30	WASHER, PLAIN	1					
6	7JD-E2111-00	VALVE, INTAKE	1					
7	7JD-E2121-00	VALVE, EXHAUST	1					
8	7JD-E2117-00	RETAINER, VALVE SPRING	2					
9	7JD-E1815-00	SPRING, VALVE	2					
10	7JD-E2150-00	VALVE ROCKER ARM ASSY	1					
11	7JD-E2160-00	VALVE ROCKER ARM ASSY 2	1					
12	7JD-E2146-00	SHAFT, ROCKER	1					
13	7JD-E1456-00	CHAIN, PRIMARY	1					
14	7JD-E2231-00	GUIDE, STOPPER 1	1					
15	7JD-R2441-00	ARM, TENSIONER	1					
16	7JD-E6146-00	SPRG.,TENSIONER	1					
17	7JD-E1499-00	SHAFT, TENSIONER	1					
18	7JD-E2119-00	SEAL, VALVE STEM	1					
			ļ	ļ		ļ		

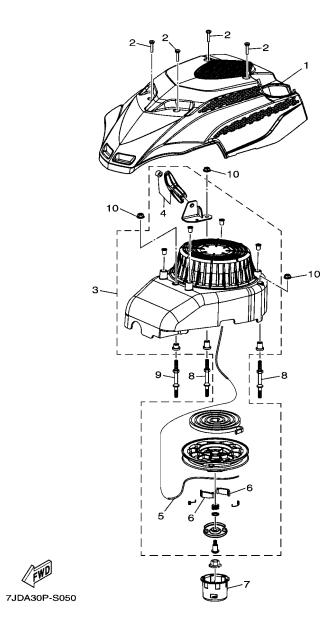


FIG. 5 AIR SHROUD & STARTER

`									
REI NO		DESCRIPTION		7JDA					REMARKS
1	7JD-E262E-50	SHROUD, 2		1					
2	7JD-RA204-10	SCREW		4					
3	7JD-E5710-00	STARTER ASSY		1					
4	7JD-E5755-00	.HANDLE, STARTER		1					
5	7JD-E5781-00	.ROPE		1					
6	7JD-E5741-00	.PAWL, DRIVE		2					
7	7JD-E5723-00	PULLEY, STARTER		1					
8	7JD-RA124-00	BOLT, STUD		2					
9	7JD-RA124-10	BOLT, STUD		1					
10	7JD-RA309-00	NUT		3					
						+			

5

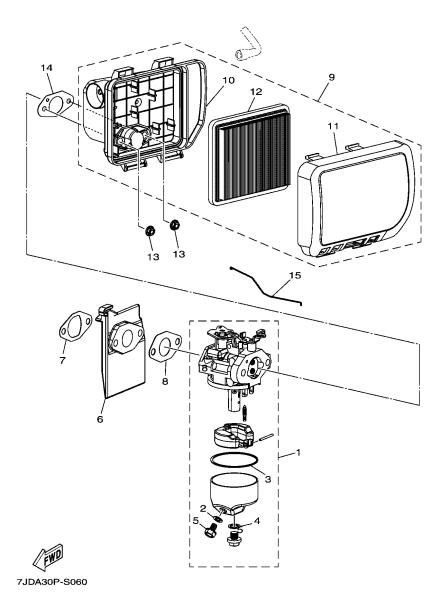


FIG. 6 INTAKE

FIC	j. 6	INTAKE					
RE NO		PART NO.	DESCRIPTION	7JDA			REMARKS
1	7JD-E	4301–10	CARBURETOR ASSY 1	1			
2	7JD-F	R1167–00	.GASKET, DRAIN	1			
3	7JD-E	4184-00	.GASKET, FLOAT CHAMBER	1			
4	7JD-F	R1327–00	.GASKET,1	1			
5	7JD-E	3917–00	.BOLT, DRAIN	1			
6	7JD-E	3596–00	JOINT, CARBURETOR 2	1	 	 	
7	7JD-E	3557-00	GASKET	1			
8	7JD-E	3567–00	GASKET	1			
9	7JD-E	E4410–30	AIR CLEANER ASSY.	1			
10	7JD-E	4411–10	.CASE, AIR CLEANER 1	1			
11	7JD-E	4412–30	.CAP, CLEANER CASE 1	1	 	 	
12	7JD-E	E4451–00	ELEMENT, AIR CLEANER	1			
13	7JD-F	RA309-00	NUT	2			
14	7JD-E	E4416–00	GASKET, AIR CLEANER	1			
15	7JD-E	E4585-00	ROD, CHOKE	1			
				 	 	 ļ	

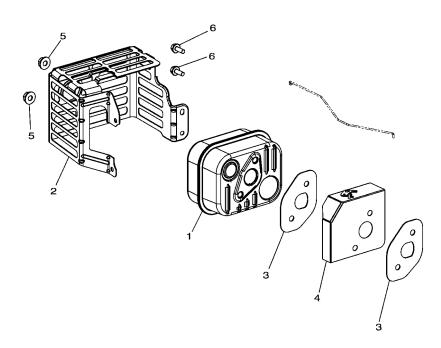




FIG. 7 EXHAUST

REF. PART NO.	DESCRIPTION	7JDA	REMARKS
1 7JD-E4710-10	MUFFLER ASSY 1	1	
2 7JD-E4708-10	PROTECTOR ASSY	1	
3 7JD-E4613-00	GASKET, EXHAUST PIPE	2	
4 7JD-R1381-00	COVER	1	
5 7JD-RA309-10	NUT	2	
6 7JD-RA102-00	BOLT, FLANGE	2	

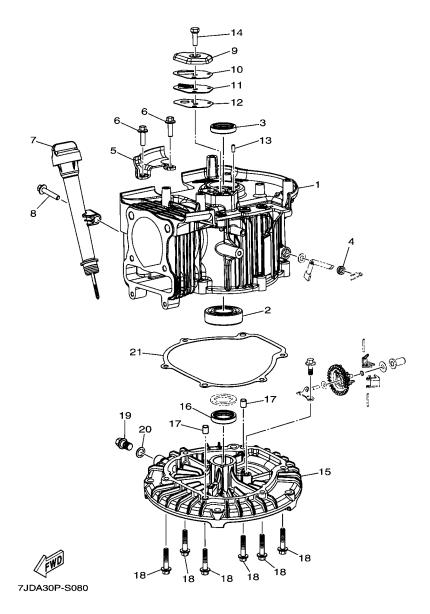


FIG. 8 CRANKCASE

1 7JD-E5111-00 2 7JD-RAG02-00	CRANKCASE 1 BEARING, 1	YDY 1	-	
2 7JD-RAG02-00	BEARING, 1			
		1		
3 7JD-RAE01-10	SEAL, OIL	1		
4 7JD-RAE01-20	SEAL, OIL	1		
5 7JD-E4604-00	COVER, AIR 1	1		
6 7JD-RA102-40	BOLT, FLANGE	2	 	l
7 7JD-E5362-10	PLUG, OIL LEVEL	1		
8 7JD-RA102-60	BOLT, FLANGE	1		
9 7JD-E1168-00	COVER, BREATHER	1		
10 7JD-E5374-00	GASKET, BREATHER	1		
11 7JD-E5346-00	BREATHER 1	1	 	
12 7JD-E5374-10	GASKET, BREATHER	1		
13 7JD-E5181-00	PIN, DOWEL	1		
14 7JD-RA102-50	BOLT, FLANGE	1		
15 7JD-E5411-00	COVER, CRANKCASE 1	1		
16 7JD-RAE01-00	SEAL, OIL	1	 	
17 7JD-E5181-10	PIN, DOWEL	2		
18 7JD-RA102-60	BOLT, FLANGE	6		
19 7JD-E5363-00	PLUG, OIL	1		
20 7JD-RA400-20	WASHER, PLAIN	1		
21 7JD-E5451-00	GASKET, CRANKCASE COVER 1	1	 	
		ļ	 	

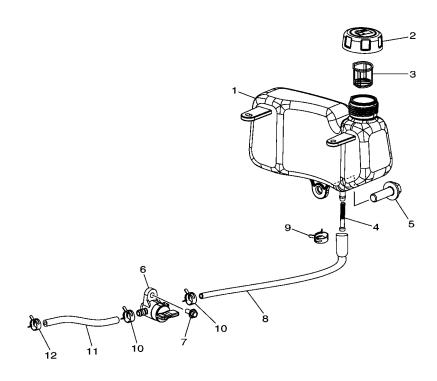




FIG. 9 FUEL TANK

FIC	3. 9 FUEL TAN	IK					
REI NO		DESCRIPTION	7JDA				REMARKS
1	7JD-F4110-00	FUEL TANK COMP.	1				
2	7JD-F4610-30	CAP ASSY	1				
3	7JD-F4167-00	STRAINER	1				
4	7JD-F4514-00	NET, FILTER 1	1				
5	7JD-RA102-10	BOLT, FLANGE	1				
6	7JD-F4500-10	FUEL COCK ASSY 1	1		 		
7	7JD-RA102-80	BOLT, FLANGE	1				
8	7JD-RA905-10	HOSE, 1	1				
9	7JD-RAB00-00	CLAMP, 1	1				
10	7JD-RAB00-10	CLAMP, 1	2				
11	7JD-RA905-00	HOSE, 1	1		 		l
12	7JD-RAB00-20	CLAMP, 1	1				
			ļ	ļ	 	ļ	

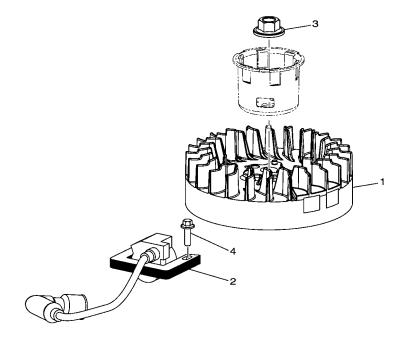




FIG. 10 ELECTRICAL

REF. NO. PART NO.	DESCRIPTION	Z.IDA	5			REMARKS
1 7JD-H5650-10	ROTOR ASSY	1				
2 7JD-H5530-00	IGNITION COIL ASSY	1	1			
3 7JD-E1555-00	NUT, CRANKSHAFT 1	1	1			
4 7JD-RA102-10	BOLT, FLANGE	1	1			
					 	·

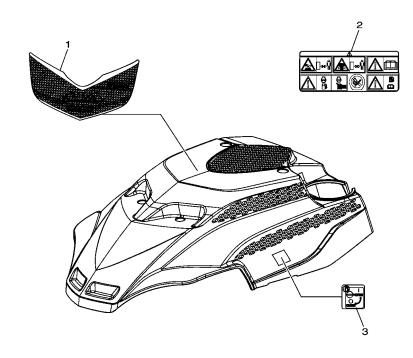




FIG. 11 EMBLEM & LABEL

REF. PART NO.	DESCRIPTION	Z.IDA		REMARKS
1 7JD-E2629-00	EMBLEM	1		
2 7EB-R151A-00	LABEL,WARNING 1	1		
3 7JD-R151M-00	LABEL 2	1		

NUMERICAL INDEX

REF.	PART NO. REF.		PART NO. REF		- DART NO	REF.	DARTNO	REF.
NO.	NO.	NO.	PART NO.	NO.	PART NO.	NO.	PART NO.	NO.
8 - 5	7JD-RA102-40	8 - 6						
	7JD-RA102-50	8 - 14						
	7JD-RA102-50	8 – 8						
7 – 1		8 – 18						
	7JD-RA102-80	9 - 7						
	7JD-RA124-00	5 – 8						
	7JD-RA124-10	5 – 9						
	7JD-RA204-10	5 – 2						
	7JD-RA309-00	3 - 10						
8 – 11		5 - 10						
8 - 7		6 – 13						
	7JD-RA309-10	7 – 5						
	7JD-RA400-00	2 - 7						
	7JD-RA400-10	3 - 4						
	7JD-RA400-20	8 – 20						
	7JD-RA400-30	4 - 5						
	7JD-RA905-00	9 – 11						
	7JD-RA905-10	9 – 8						
	7JD-RAB00-00	9 – 9						
	7JD-RAB00-10	9 – 10						
	7JD-RAB00-20	9 – 12						
	7JD-RAD01-00	3 – 13						
	7JD-RAE01-00	8 – 16						
	7JD-RAE01-10	8 – 3						
	7JD-RAE01-20	8 - 4						
	7JD-RAG02-00	8 - 2						
9 – 4		• -						
9 - 2								
10 - 2								
10 - 1								
6 - 2								
4 - 3								
6 - 4								
3 - 6								
7 – 4								
11 – 2								
11 – 3								
4 - 15								
4 - 2								
3 - 9								
1 - 12								
3 - 7								
7 – 6								
1 – 13								
10 - 4								
4 - 4								
	1 - 13 9 - 5 10 - 4 3 - 2	1 - 13 9 - 5 10 - 4 3 - 2	1 - 13 9 - 5 10 - 4 3 - 2	1 - 13 9 - 5 10 - 4 3 - 2	1 - 13 9 - 5 10 - 4 3 - 2	1 - 13 9 - 5 10 - 4 3 - 2	1 - 13 9 - 5 10 - 4 3 - 2	1 - 13 9 - 5 10 - 4 3 - 2